
Unit At School

Listen and follow.



Hello! My name's Ms. Smith. What's your name?



Act out the dialogue.



Make a class book.



Introduce yourself.

Hi! My name's Sam. What's your name?



Hi! My name's Lucy.









Trace the words.



Instructions

- 1. Choose one school object.
- 2. Put it in a bag.
- 3. Take turns drawing one object out of the bag.
- 4. Find the owner.





1. Draw and cut out four

classroom objects.






- 2. Write the title on a piece of cardboard.
- 3. Punch a hole on each object and tie them to the rectangle.





Play Around the Room.

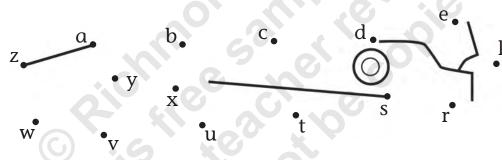


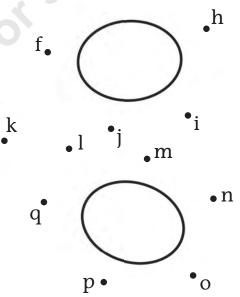


Point and say the letters.



- Listen and sing along.
- Connect the dots and color.





9.

Play Spelling Names and Objects.







Reading Booth



Read and stick. Then trace the words.

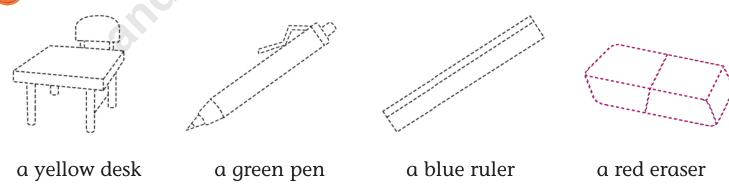


red vellow green blue





- ◆ Read the story.
- 2 Trace and color.

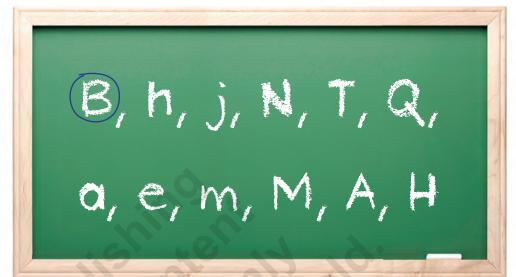




Capitals and Lowercase Letters

Circle the capitals.





♦ Listen and repeat.



Pollow the lowercase letters.



Speaking Workshop



Make a class bulletin board.



Think Back I like working with a partner. I can introduce myself in English. I can say the names of school objects. I can identify my school objects.